

Suez Canal Authority



Long Haul Service



Table of Contents

Introduction	1
Target Audience	1
How this Guide is organized	
Long Haul Service	2
Request Long Haul Service	3



Introduction

Suez Canal Authority website provide several services for the users, and through this manual you will be introduced to the Long Haul Service.

Target Audience

This Manual is designed to target the users of the website, to use the service of Long Haul in Suez Canal Authority website, to request a rebate.

How this Guide is organized

This Manual will guide the user, through:

> Long Haul Service Process.



Long Haul Service

Portal User and Agent User can request Long Haul Service, to open the service there's two ways:

Go to the main navigation menu, and hover over Services, a list will drop select Long Haul.




Figure 1: Long Haul Service Navigation Menu

Or

Go to the Homepage, and scroll down to Our Services section, and click Long Haul.



Figure 2: Our Services Homepage



Request Long Haul Service

1. Open the Long Haul service page, and click Rebate Request.

	urces • Navigation •		Media Center 🝷	Downloads • C	areers • Contact Us
Home > Services > Long +Boxing +Ordes +Boxing		A TRACE			ት ይ 🗄 ዲ
Rebate Request					



- 2. Rebate Request form will open, start adding the requested information:
 - > Add the **Requester Information** details according to the fields.
 - > Add the Vessel's Particulars details according to the fields.
 - > Add the **Additional Information** details, according to the fields.
- 3. After adding Step One of the Rebate Request from, click Next.

Requester Information		
mail	Operator Name	Operator Email
agentuser3@emailna.co	AHMED	ahmed@mail.com
Vessel's Particulars		
/essel Name *	Vessel Type *	Ex Name(s)
Ship	Container Ships	• Ship
'ear Built *		
2013		
AZC	IMO 2335457	Long
let Tonnage (SCNT) * 1000	Last Transit Date	Capacity in cu. m (for LPG & LNG) *
Capacity in cu. ft. (for reefer) *	Max Draught *	TRN. Draught *
1000 Feet	1000	1000
Beam *	Design Speed *	Design Fuel Consumption (IFO) *
2000	2000	5000
	Cargo Kind *	Cargo Quantity *
Design Fuel Consumption (DO) *		

Figure 4: Rebate Request Form Step One



- **4.** Step Two of the form will appear, add the Voyage Information:
 - > Voyage Information
 - Duration
 - Voyage Cost

Type the Rebate percentage which you request at the "Suggested Rebate" field)

Actual Speed (NM) *		
10	Last Country of Origin * Australia	Last Port of Origin * Other
	Australia	, other
Other (Last Port of Origin) *	First Country of Destination *	First Port of Destination *
Australia	Egypt	• Portsaid
Distance in n. miles via Suez *	Distance in n. miles via Cape or Panama *	Diff. in Distance
10000	12000	2000
Weather cond. in days via Suez	Weather cond. in days via Cape or Panama	
22	10	
Duration		
Duration in Days via Suez *	Duration in Days via Cape or Panama *	
4	6	
Anti-Piracy Cost (in details) via Suez (\$) 5	Anti-Piracy Cost (in details) via Cape (\$)	Daily Bunker Consumption (IFO) in Ton *
5 Bunker Price (IFO) (\$/ton) *	10 Daily Bunker Consumption (DO) in Ton *	1000 Bunker Price (DO) (\$/ton) *
5 Bunker Price (IFO) (\$/ton) * 1000	10 Daily Bunker Consumption (DO) in Ton * 1000	1000 Bunker Price (DO) (\$/ton) * 1000
5 Bunker Price (IFO) (\$/ton) * 1000 Daily Time Charter (\$) *	10 Daily Bunker Consumption (DO) in Ton * 1000 SC Tolls (\$) *	1000 Bunker Price (DO) (\$/ton) * 1000 Other SC Charges (\$)
5 Bunker Price (IFO) (\$/ton) * 1000	10 Daily Bunker Consumption (DO) in Ton * 1000	1000 Bunker Price (DO) (\$/ton) * 1000
5 Bunker Price (IFO) (\$/ton) * 1000 Daily Time Charter (\$) * 10 Panama Tolls (\$) *	10 Daily Bunker Consumption (DO) in Ton * 1000 SC Tolls (\$) * 10 Other Panama Charges (\$)	1000 Bunker Price (DO) (\$/ton) * 1000 Other SC Charges (\$) 1000 Cargo intake via Suez (Ton)
5 Bunker Price (IFO) (\$/ton) * 1000 Daily Time Charter (\$) * 10	10 Daily Bunker Consumption (DO) in Ton * 1000 SC Tolls (\$) * 10	1000 Bunker Price (DO) (\$/ton) * 1000 Other SC Charges (\$) 1000
5 Bunker Price (IFO) (\$/ton) * 1000 Daily Time Charter (\$) * 10 Panama Tolls (\$) *	10 Daily Bunker Consumption (DO) in Ton * 1000 SC Tolls (\$) * 10 Other Panama Charges (\$)	1000 Bunker Price (DO) (\$/ton) * 1000 Other SC Charges (\$) 1000 Cargo intake via Suez (Ton)
5 Bunker Price (IFO) (\$/ton) * 1000 Dally Time Charter (\$) * 10 Panama Tolis (\$) * 2000	10 Daily Bunker Consumption (DO) in Ton * 1000 SC Toils (\$) * 10 Other Panama Charges (\$) 15	1000 Bunker Price (DO) (\$/ton) * 1000 Other SC Charges (\$) 1000 Cargo intake via Suez (Ton) 1000
5 Bunker Price (IFO) (\$/ton) * 1000 Dally Time Charter (\$) * 10 Panama Tolis (\$) * 2000 Cargo intake via Cape (Ton)	10 Daily Bunker Consumption (DO) in Ton * 1000 SC Toils (\$) * 10 Other Panama Charges (\$) 15 Freight per Ton (\$)	1000 Bunker Price (DO) (\$/ton) * 1000 Other SC Charges (\$) 1000 Cargo intake via Suez (Ton) 1000 Cargo Lost Value (\$)
5 Bunker Price (IFO) (\$/ton) * 1000 Daily Time Charter (\$) * 10 Panama Tolls (\$) * 2000 Cargo intake via Cape (Ton) 2000	10 Daily Bunker Consumption (DO) in Ton * 1000 SC Tolls (\$) * 10 Other Panama Charges (\$) 15 Freight per Ton (\$) 5000	1000 Bunker Price (DO) (\$/ton) * 1000 Other SC Charges (\$) 1000 Cargo Intake via Suez (Ton) 1000 Cargo Lost Value (\$) 1000
5 Bunker Price (IFO) (\$/ton) * 1000 Daily Time Charter (\$) * 10 Panama Tolls (\$) * 2000 Cargo intake via Cape (Ton) 2000 Total Cost via Suez (\$) *	10 Daily Bunker Consumption (DO) in Ton * 1000 SC Tolls (\$) * 10 Other Panama Charges (\$) 15 Freight per Ton (\$) 5000 Total Cost via Cape or Panama (\$) *	1000 Bunker Price (DO) (\$/ton) * 1000 Other SC Charges (\$) 1000 Cargo intake via Suez (Ton) 1000 Cargo Lost Value (\$) 1000 Diff. In Cost (\$) *
5 Bunker Price (IFO) (\$/ton) * 1000 Dally Time Charter (\$) * 10 Panama Tolls (\$) * 2000 Cargo intake via Cape (Ton) 2000 Total Cost via Suez (\$) * 3000	10 Daily Bunker Consumption (DO) in Ton * 1000 SC Tolls (\$) * 10 Other Panama Charges (\$) 15 Freight per Ton (\$) 5000 Total Cost via Cape or Panama (\$) * 4000	1000 Bunker Price (DO) (\$/ton) * 1000 Other SC Charges (\$) 1000 Cargo Intake via Suez (Ton) 1000 Cargo Lost Value (\$) 1000 Diff. In Cost (\$) * 1000

Figure 5: Add Voyage Details

5. After adding the voyage information, click **Save Voyage**, another voyage information form will appear, add the other voyage details if existed, then click **Save Voyage**.



ast Country of origin	First Country of Destination		Edit	Delete
Voyage Information				
Actual Speed (NM) *	Last Country of Origin *		ast Port of Origin *	
	Choose	•	Choose	
First Country of Destination *	First Port of Destination *	C	Distance in n. miles	via Suez *
Choose	▼ Choose	•		
Distance in n. miles via Cape or Panama	* Diff. in Distance		Weather cond. in da	ys via Suez
Weather cond. in days via Cape or Panar	ma			
Weather cond. In days via cape of Panal				
	Duration in Days via Cape or Panama *			
Duration in Days via Suez *	Duration in Days via Cape or Panama *		Daily Bunker Consu	mption (IFO) in Ton ×
Duration Duration in Days via Suez * Voyage Cost Anti-Piracy Cost (in details) via Suez (\$) Bunker Price (IFO) (\$/ton) *			Daily Bunker Consu Bunker Price (DO) (\$	
Duration in Days via Suez × Voyage Cost Anti-Piracy Cost (in details) via Suez (\$)	Anti-Piracy Cost (in details) via Cape (\$)			i/ton) *
Duration in Days via Suez * Voyage Cost Anti-Piracy Cost (in details) via Suez (\$) Bunker Price (IFO) (\$/ton) *	Anti-Piracy Cost (in details) via Cape (\$) Daily Bunker Consumption (DO) in Ton *		Bunker Price (DO) (\$)
Duration in Days via Suez * Voyage Cost Anti-Piracy Cost (in details) via Suez (\$) Bunker Price (IFO) (\$/ton) * Daily Time Charter (\$) *	Anti-Piracy Cost (in details) via Cape (\$) Daily Bunker Consumption (DO) in Ton * SC Tolls (\$) *		Bunker Price (DO) (\$ Dther SC Charges (\$	/ton) *) /2 (Ton)
Duration in Days via Suez * Voyage Cost Anti-Piracy Cost (in details) via Suez (\$) Bunker Price (IFO) (\$/ton) * Daily Time Charter (\$) * Panama Tolls (\$) *	Anti-Piracy Cost (in details) via Cape (\$) Daily Bunker Consumption (DO) in Ton * SC Tolls (\$) * Other Panama Charges (\$)		Bunker Price (DO) (\$ Dther SC Charges (\$ Cargo intake via Sue	/ton) *) /2 (Ton)

Figure 6: Add Another Voyage Details

 After adding the voyages' details select the ship Direction, and type the Principal Information, then select the check-box I accept terms & Conditions., and click Submit, to submit your request.

Please Select Voyage(s) Direction		
Direction *		
Northbound	¥	
Principal		
Name *	Email *	Fax *
AHMED SAID	serviceuser3@emailna.co	0224548564
Terms & Conditions *		Previous
Submit		

Figure 7: Submit Rebate Request

7. Suez Canal Authority team will review your request and send you the response whether it's approved or rejected.

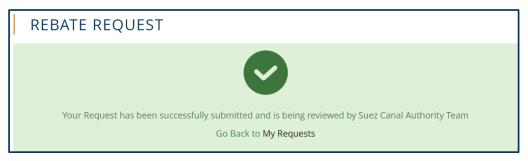


Figure 8: Rebate Request Submission Confirmation



8. After receiving the authority response, go to **My Tasks**, and click the 3 dots icon, then select **Details**.

Workspa		-	and the second s		-12 6	වූ දේ
ΜΥ ΤΑ	SKS					
Total: 1 Item(s) Request Number 🛟	Service Name 💲	Status 🗘	Modification Date \$	Submission Date 🗘	Requestor Name	\$
	Service Name 🛟	Status 🗘	Modification Date 2020-01-08 16:47:19 GMT+2	Submission Date 2020-01-08 16:25:05 GMT+2	Requestor Name	

Figure 9: Rebate Request Task

Note: If some of the details required modification you will be requested to update the information and submit the modification.

Z CANAL



9. The request details will open, scroll down to view the request decision. You will find the Rebate percentage approved by Suez Canal Authority team, at the Voyage Rebate Percentage area.

Formulated Approved Decision Formulated Decision approved 7%		
Requester Decision Submitted Voyage(s) Option 1 (Portsaid - Riyadh)		
Voyage Rebate Percentage Requested Rebate (%) 10 %	Rebate Percentage	Rebate Percentage in Letters % Seven
Decision * • Accept Reject Cancel Trip Later		

Figure 10: Accept Decision Request

10. At the **Decision** area, select the radio button of the action you will take towards the rebate decision, a confirmation window will open, click Yes.

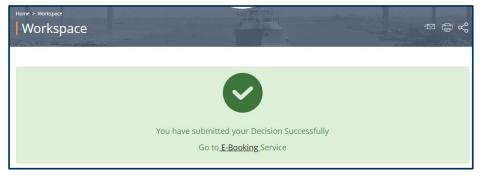
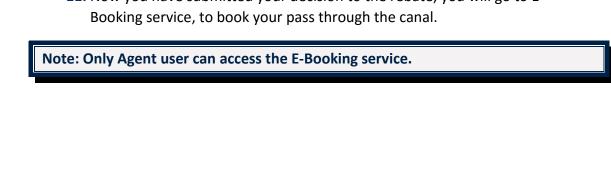


Figure 11: Decision Submission

11. Now you have submitted your decision to the rebate, you will go to E-Booking service, to book your pass through the canal.





If you want to add another voyage to your request after receiving the Rebate response from the authority, do as follows:

1. Go to My Requests, and next to the request, click the 3 dots icon, and select **Details**.

Search					
Date From		om Date To		Service Name	
				All Services	
Status		Request Number			
All Statuses	-	•			
ital: 4 Item(s)		Search	Reset		
	Service Name	Status	Reset Modification Date	Submission Date	
equest Number	Service Name			08-01-2020 16:25:05 GMT+2	
otal: 4 Item(s) Request Number R-2-348097 R-17-729157		Status	Modification Date		

Figure 12: My Requests

2. Rebate Request details will open, go the bottom of the page, you will find Actions list, select Clone Request.

Beam (Meter)	Design Speed (NM)	Design Fuel Consumption (IFO)
1000	10	1000
Design Fuel Consumption (DO)	Cargo Kind	Cargo Quantity
1000	1000	1000
Vessel's Condition Laden Ballast		
Actions		
Actions List -		
Clone Request		

Figure 13: Actions List

3. Click Clone Request, and fill the new voyage request details, and click Submit.